# MINIMED™ MOBILE APP | QUICK REFERENCE GUIDE

# **GETTING STARTED**

### Get started

Check your local Medtronic website to make sure your mobile device is compatible with the MiniMed<sup>™</sup> Mobile app.



Download and install the MiniMed<sup>™</sup> Mobile app from the Google Play™ or Apple App Store®.

WiFi or mobile data connection is needed for set-up.

## 2 Begin setup



Connect app.



View information screens about the app.

**NOTE**: Care partners can use the CareLink™



Be sure all three statements are true.



Check for this symbol on front of pump.

If your pump does not have this symbol, you cannot use this app.

If there is a symbol, continue to the next steps.

## **3** CareLink™ account

**Log in** if you already have a CareLink™ account. If not, Create an Account.

Proceed until logged in.

# Pair your pump to the MiniMed™ Mobile app



Select the pump that you have.

**NOTE**: If asked, you must allow notifications and make data available.



Follow the steps on the app to setup your pump for pairing.

**NOTE**: If asked, tap **Pair** on the app when screen appears.



Read and agree to the warning information.

Turn on to receive notifications on both pump and app.

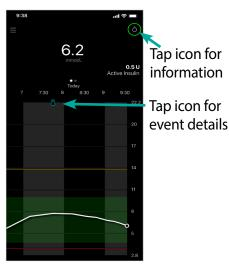
Turn on to repeat every minute until dismissed on app.



NOTE: **Notifications** must be cleared on pump even if dismissed on app.

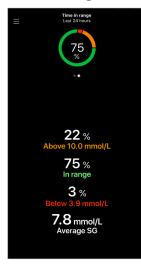
# MINIMED™ MOBILE APP | QUICK REFERENCE GUIDE

#### **Home screen**



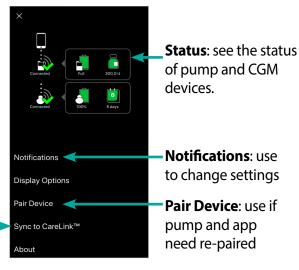
Pinch or stretch the graph to change the amount of time displayed.

### Time in range



Swipe left on the upper area of the Home screen.

### Tap = for menu



Sync to CareLink™: Use Upload Now to upload current data for reports.

Use **Manage Care Partners** to approve or remove care partners.

### **Notifications**



Alarms appear in red

Alerts appear in yellow

**Reminders** appear in grey

Messages appear in blue



Notifications are not being received on app if this appears at the top of the Home screen. Tap to turn Notifications on.

### **THINGS TO REMEMBER:**

- Alarms, alerts and reminders must always be cleared on the pump, even if they are dismissed on the app.
- Sync to CareLink™ must be on and you must have wi-fi or data coverage for your information to be sent to the CareLink™ Connect app (app for care partner).
- If you have questions, tap = and go to About. You will find information on many topics there.
- If a care partner requests to follow you, go to the menu, to Sync to CareLink and to Manage Care Partners to accept the request.